





P150G

OPERATION

- Heating by ramp burner
- Electronic temperature management
- Protected incandescent lighter
- Flame detector
- Maximum temperature reached 450°C (842°F)
- Continuous temperatures monitoring in baking chamber by thermocouple
- Exhaust fumes B11 or B21

CONSTRUCTION

- Structure made in folded stainless steel
- Side panels in painted sheet metal
- Hood in stainless steel
- Steam duct in stainless steel plate
- Stainless steel door, tempered glass
- Door handle in stainless steel
- Two-layer refractory brick baking surface
- Top and side structure in aluminised steel
- Rock wool heat insulation

ACCESSORIES

- Leavening prover on wheels height 600, 800mm
- Stand with wheels height 400mm
- Spacer element height 300mm
- Additional tray holder guides for compartment and stand
- Activator discharge vapors
- Frontless hood

INTERNAL BAKING DIMENSIONS

Internal height	180mm
Internal depth	850mm
Internal widht	1470mm
Baking surface	1,24m ²

Modular gas deck oven

2 decks composition

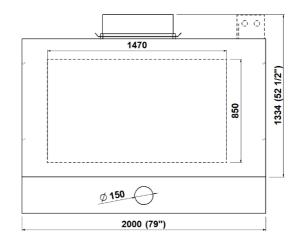
serieP gas consists of one or more independent baking chambers and an optional prover or stand. The baking surface is made of refractory stone allowing the perfect heat distribution over the whole surface and making this oven particularly suitable for direct pizza baking, on floor or on trays. Temperature management is electronic. The oven door is hinged at the bottom, with a tempered glass window to check the product during baking. The stand consists of a painted metal structure, while the prover is a stainless steel cabinet equipped with a heating thermostat. The prover can reach the maximum temperature of 65°C(149°F), whereas the maximum temperature of the baking chamber is 450°C (842°F).



STANDARD EQUIPMENT

- Dual halogen lighting
- · Independent maximum temperature safety device

TOP VIEW

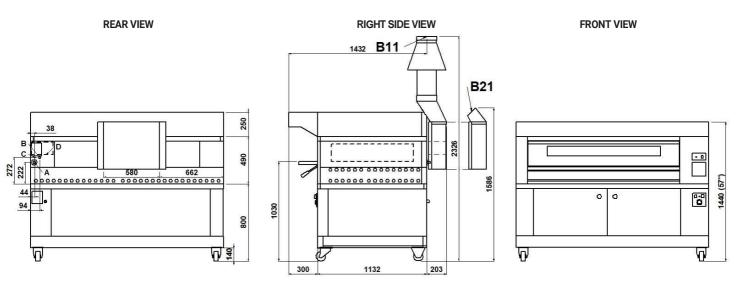






1 baking chamber height 18cm

(assembled with prover height 800mm)



NOTE: The dimensions indicated in the views are in millimeters. B11 DIRECT VENTILATION (ø int 207mm). B21 UNDER VENTILATION HOOD

А	В	С	D
1/2"		M6	120V
cone shaped male gas manifold	fairleads	equipotential screws	only for UL model

DIMENSIONS

External height External depth External width Weight

TOTAL BAKING CAPACITY

Tray (600x400)mm
Pizza diameter 300mm
Pizza diameter 450mm

SHIPPING INFORMATION

740mm	Packed in wooden crate	9
1334mm	Height	1000mm
2000mm	Depth	1960mm
369kg	Width	2190mm
	Weight	(369+50)kg
4 12	When combined wit compartment or stand:	h leavening
12	Max height	1800mm
5	Max weight	(486+60)kg

FEEDING AND POWER

Appliance type B11 or B21 Gas power supply METHANE or LPG	
*Consumption per hour max	
Methane G20	3,28m³/h
Methane G25	3,82m³/h
LPG G30	2,45kg/h

Electric power supply	
A.C. V230 1N	
Frequency	50/60Hz
Thermal Capacity	31kW

Connecting cable for each chamber type H07RN-F 3x2,5mm² (V230 1N) Power supply (optional prover) A.C. V230 1N 50/60 Hz Max power 1,5kW *Average power cons 0,8kWh Conn. Cable type H07RN-F 3x1,5mm²

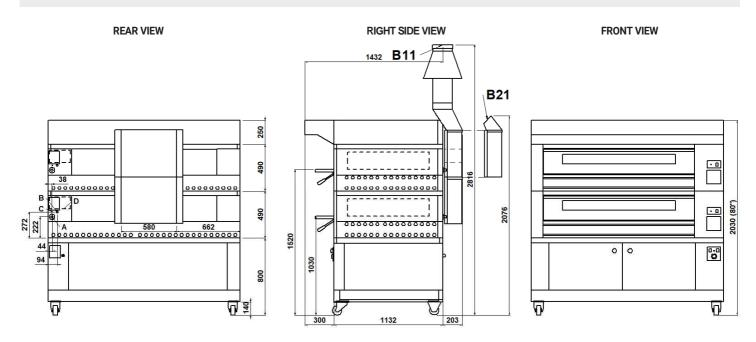
* This value is subject to variation according to the way in which the equipment is used NOTE: MORETTI FORNI S.P.A. reserves the right to modify the characteristics of the products illustrated in this publication without prior notice



P150G

2 baking chambers height 18cm

(assembled with prover height 800mm)



NOTE: The dimensions indicated in the views are in millimeters. B11 DIRECT VENTILATION (ø int 207mm). B21 UNDER VENTILATION HOOD

Α	В	С	D
1/2"		M6	120V
cone shaped male gas manifold	fairleads	equipotential screws	only for UL model

DIMENSIONS

External height External depth External width Weight

TOTAL BAKING CAPACITY

Tray (600x400)mm
Pizza diameter 300mm
Pizza diameter 450mm

SHIPPING INFORMATION

1230mm	Packed in woode	n crate
1334mm	Height	1490mm
2000mm	Depth	1960mm
649kg	Width	2190mm
	Weight	(649+60)kg
8	When combine compartment or s	•
24 10	Max height Max weight	2290mm (766+70)kg

FEEDING AND POWER

Appliance type B11 or B21 Gas power supply METHANE or LPG *Consumption per hour max	
Methane G20 Methane G25 L PG G30	6,56m ³ /h 7,63m ³ /h 4,89kg/h
Electric power supply A.C. V230 1N Frequency Thermal Capacity	50/60Hz 62kW

Connecting cable for each chamber type H07RN-F 3x2,5mm² (V230 1N) Power supply (optional prover) A.C. V230 1N 50/60 Hz Max power 1,5kW *Average power cons 0,8kWh Conn. Cable type H07RN-F 3x1,5mm²

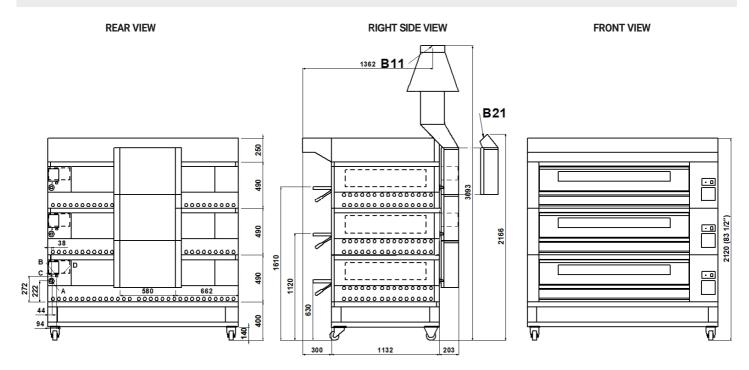
* This value is subject to variation according to the way in which the equipment is used NOTE: MORETTI FORNI S.P.A. reserves the right to modify the characteristics of the products illustrated in this publication without prior notice



P150G

3 baking chambers height 18cm

(assembled with stand height 400mm)



NOTE: The dimensions indicated in the views are in millimeters. B11 DIRECT VENTILATION (ø int 254mm). B21 UNDER VENTILATION HOOD

Α	В	С	D
1/2"		M6	120V
cone shaped male gas manifold	fairleads	equipotential screws	only for UL model

1980mm

DIMENSIONS	
------------	--

External height
External depth
External width
Weight

TOTAL BAKING CAPACITY

Tray (600x400)mm	
Pizza diameter 300mm	
Pizza diameter 450mm	

SHIPPING INFORMATION

1720mm Packed in wooden crate

1334mm Height

2000mm	Depth	1960mm
929kg	Width	2190mm
-	Weight	(929+70)kg
12 36	When combined compartment or sta	with leavening and:
36 15	Max height Max weight	2380mm (1013+80)kg

FEEDING AND POWER

Appliance type B11 or B Gas power supply METHANE or LPG *Consumption per hour r Methane G20 Methane G25 LPG G30	
Electric power supply A.C. V230 1N Frequency Thermal Capacity	50/60Hz 93kW
Connecting cable for ea type H07F 3x2,5mm² (' Power supply (optional p A.C. V230 1N 50/60 Hz Max power *Average power cons Conn. Cable type H07RN	RN-F V230 1N) prover) 1,5kW 0,8kWh

* This value is subject to variation according to the way in which the equipment is used

NOTE: MORETTI FORNI S.P.A. reserves the right to modify the characteristics of the products illustrated in this publication without prior notice





TECHNICAL DATA

ONLY FOR UL MODEL

	Gas power supply	NATURAL	4inWC	10mbar
		LP-GAS	10,5inWC	26,2mbar
		Thermal Capacity	Btu/hr	110000
			kW	32
	Electric power supply	Standard feeding	A.C. V208 1ph 60Hz	
		Max power	W/DECK	450
FEEDING AND POWER		Ampère max	A/DECK	2,4
(EACH DECK NEEDS TO BE CONNECTED		Connecting cable	AWG/DECK	14
INDEPENDENTLY AND THE LOAD	Proofer power supply	Standard feeding	A.C. V240 1ph 60Hz	
SHOWN BELOW ARE PER DECK)		Max power	kW	1,8
		*Medium cons/hour	kWh	0,9
		Ampère Max	A/DECK	7,5
		Connecting cable	AWG/DECK	14
	Feeding on request	Deking chamber	A.C. V120 1ph 60Hz	
		Baking chamber	A.C. V240 1ph 60Hz	
		Proofer	A.C. V208	1ph 60Hz