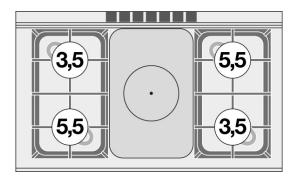
TPF4-610GEM

60 MAGICLOTUS GAS SOLID TOP WITH ELECTRIC OVEN

Solid top + 4 burners Traditional electric oven - chamber cm 64x42x35h, temp: 50÷250°C, with 1 grid cm.53x32,5 GN1/1, Plate cm. 37x50 - Glass door



Construction - Fabricated using CrNi 18/10 AISI 304 grade Stainless Steel Scotch-Brite Satin polish Finish, incorporating 1mm thick worktop, rounded edges, chromed details and rear splash back. Knobs with waterproof grades IPX5. Model - Professional Gas Solid Top with Static or Multifunction Electric Oven. Pilot light and 15mm thick steel top for the best in heat conductivity including thermocouple safety valves. Burners with electric ignition, taps with thermocouple safety valve. Modulating flame burners, cast iron grills, with removable liquid collectors. Oven equipped with wide glass or stainless steel door and timers. Maintenance - All serviceable parts are accessible by the easy removal of front control panel and removable collectors. Fittings - Appliance is supplied with both LPG and Natural Gas conversion jets and adjustable feet.





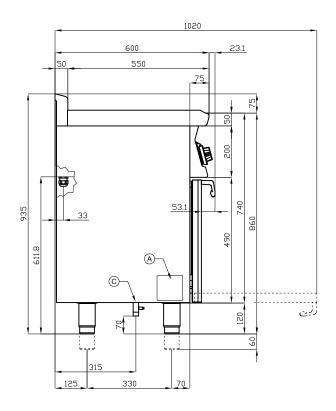


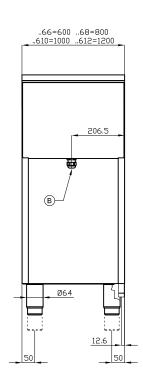




TPF4-610GEM

60 MAGICLOTUS GAS SOLID TOP WITH ELECTRIC OVEN





| Α | Data plate | | В | Electrical connection | |
|---|----------------|----------------|---|-----------------------|--|
| C | Gas connection | ISO 7-1 1/2" M | | | |

MODEL: TPF4-610GEM

DIMENSIONS: cm. 100x 60x 90h

GAS POWER: 23,5 kW / 20.210 kcal/h

GAS TYPE: Natural Gas / LPG

ELECTRIC POWER: 2,62 kW VOLTAGE: 230V \sim FREQUENCY: 50/60 Hz



kg: 165 m³: 0.766

mm: 1030x670x1110



