## **TP-78ET**

## **70 SUPERLOTUS ELECTRIC SOLID TOP**

Solid top on open unit - Plate cm. 70x50 - 4 zones (included 1 Head end filler strip mod.TPA-7)



Construction - Fabricated using CrNi 18/10 AISI 304 grade Stainless Steel Scotch-Brite Satin polish Finish, incorporating 2 mm thick worktop, rounded edges, chromed details and rear splash back. Knobs with waterproof grades IPX5. Model - Professional Electric Solid Top on open cabinet. 20mm thick chrome-molibdeno top for the best in heat conductivity. Four position thermostatic control to 450degC. Maintenance - All serviceable parts are accessible by the easy removal of front control panel. Fittings - Appliance is supplied with adjustable feet. Doors not included.



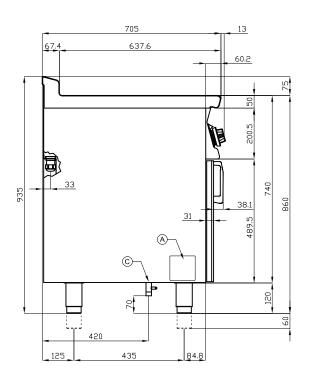


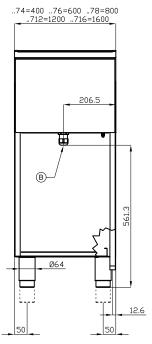


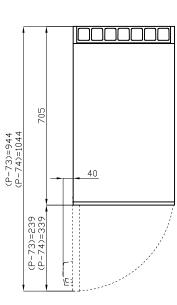


## **TP-78ET**

## **70 SUPERLOTUS ELECTRIC SOLID TOP**







|--|

MODEL: TP-78ET

**DIMENSIONS:** cm. 80x 70,5x 90h

**ELECTRIC POWER:** 10 kW **VOLTAGE:** 400V~3N FREQUENCY: 50/60 Hz



kg: 121 0.709 m³:

mm: 830x770x1110



